

# Viewing blood sugar patterns with the CONTOUR™ DIABETES app



Always consult with your healthcare provider prior to making changes to treatment, diet or exercise.





The My Patterns feature identifies specific patterns and trends in your blood glucose readings and notifies you of possible causes behind them.





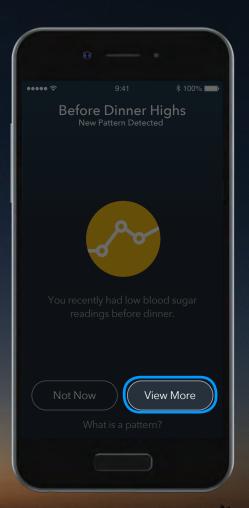
When the CONTOUR DIABETES app detects a pattern, you will receive a New Pattern Detected message.





When the **CONTOUR DIABETES** app detects
a pattern, you will receive
a **New Pattern Detected**message.

Tap **View More** to learn more about the pattern.





The Recent Highs pattern tells you that your past 3 blood sugar readings were above your target range.





The **Recent Highs** pattern tells you that your past 3 blood sugar readings were above your target range.

Tap **Learn more** to read about possible causes.



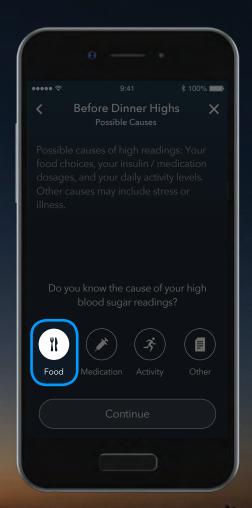


If you know the cause of your high blood sugar readings, you can select it here.





If you know the cause of your high blood sugar readings, you can select it here.





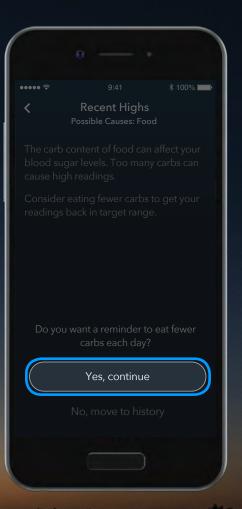
The **CONTOUR DIABETES app** provides some information about the possible cause of this pattern.





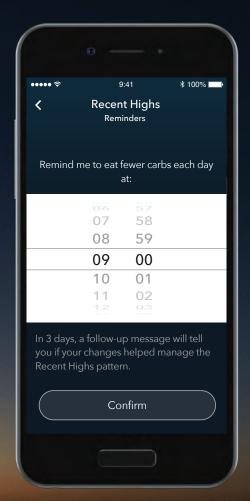
The **CONTOUR DIABETES app** provides some information about the possible cause of this pattern.

Tap **Yes**, **continue** to set a reminder to eat fewer carbs each day.





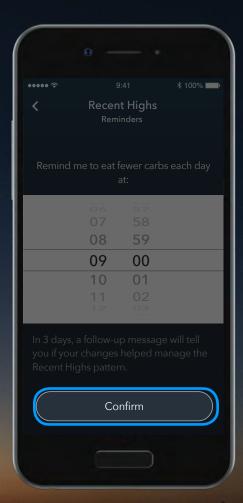
Use the wheel to choose a time to receive your reminder to eat fewer carbs each day.





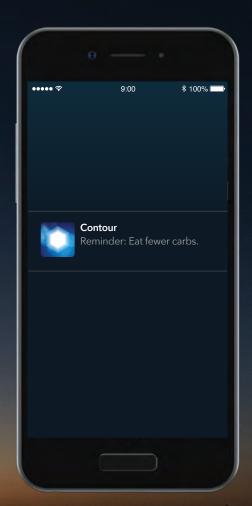
Use the wheel to choose a time to receive your reminder to eat fewer carbs each day.

Tap **Confirm** to set the time.



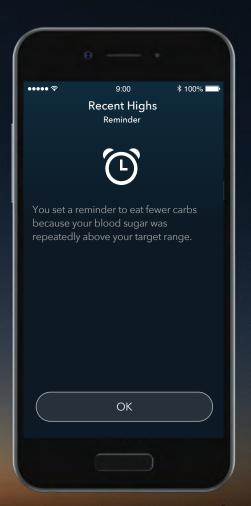


At your chosen time, a reminder will display.



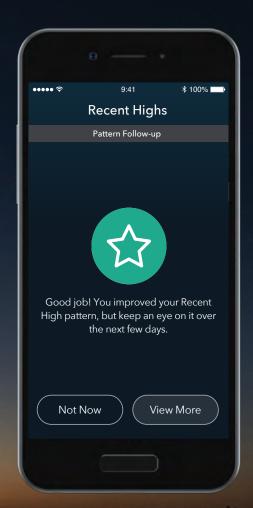


At your chosen time, a reminder will display.





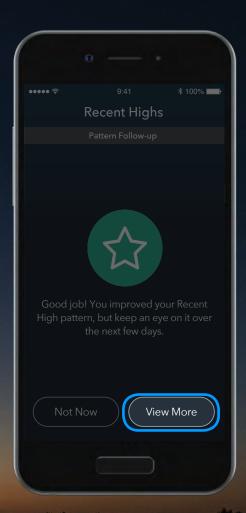
In 3 days, a follow-up message will tell you if your changes helped the **Recent High** pattern.





In 3 days, a follow-up message will tell you if your changes helped the **Recent High** pattern.

Tap View More to find out more.



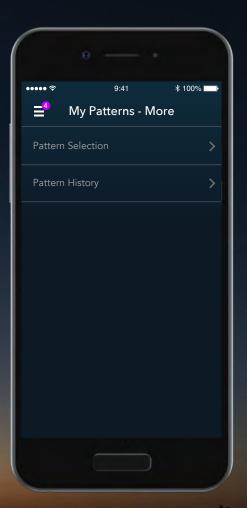


This pattern has been moved to your history and can be viewed at any time by choosing My patterns from the Main Menu.





At any time, you can access your patterns in **Pattern History**, to add additional notes about the possible causes of this pattern, to help you in future appointments with your healthcare professional.





At any time, you can access your patterns in **Pattern History**, to add additional notes about the possible causes of this pattern, to help you in future appointments with your healthcare professional.





Talk to your Healthcare Professional and refer to the product user guide if you have any questions about the **CONTOUR®PLUS ONE** smart meter or the CONTOUR™DIABETES app.

For more information, and to find out whether these products are available in your country, visit diabetes.ascensia.com.



Hypothetical patient data for demonstration purposes only. Always consult with your healthcare provider prior to making changes to treatment, diet or exercise.





Apple and the Apple logo are trademarks of Apple Inc., registered in the US and other countries. App Store is a service mark of Apple Inc. The Bluetooth word mark and logos are registered trademarks owned by Bluetooth SiG, Inc., and any use of such marks herein is under licence. Google Play and the Google Play logo are trademarks of Google Inc.

of Ascensia Diabetes Care Holdings AG.

Ascensia, the Ascensia Diabetes Care logo and Contour are trademarks and/or registered trademarks Date of preparation: February 2018 Code: G.DC.10.2017.52579 © Copyright 2017 Ascensia Diabetes Care Holdings AG. All rights reserved.





